Supplement to "Global trends in income inequality and income dynamics: New insights from GRID"

(Quantitative Economics, Vol. 13, No. 4, November 2022, 1321–1360)

FATIH GUVENEN

Department of Economics, University of Minnesota, Federal Reserve Bank of Minneapolis, and NBER

Luigi Pistaferri

Department of Economics, Stanford University, SIEPR, and NBER

GIOVANNI L. VIOLANTE

Department of Economics, Princeton University, CEPR, and NBER

APPENDIX: ADDITIONAL FIGURES

See Figures A.1, A.2 and A.3.

Fatih Guvenen: guvenen@umn.edu Luigi Pistaferri: pista@stanford.edu

Giovanni L. Violante: violante@princeton.edu

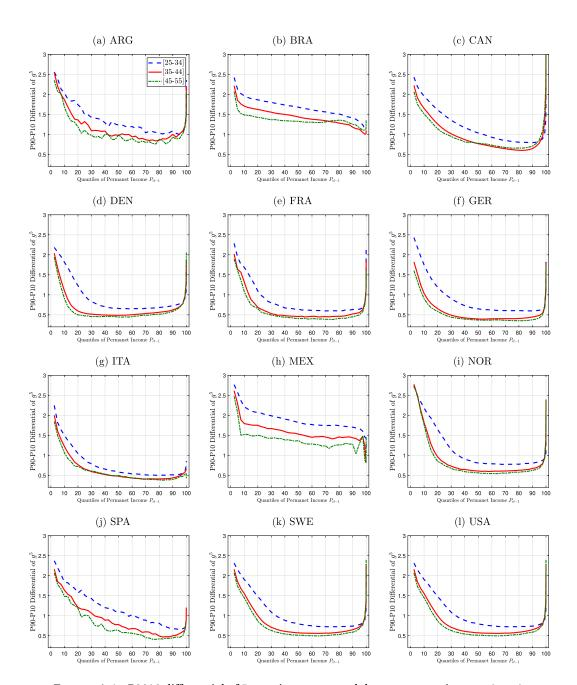


FIGURE A.1. P9010 differential of 5-year income growth by permanent income (men).

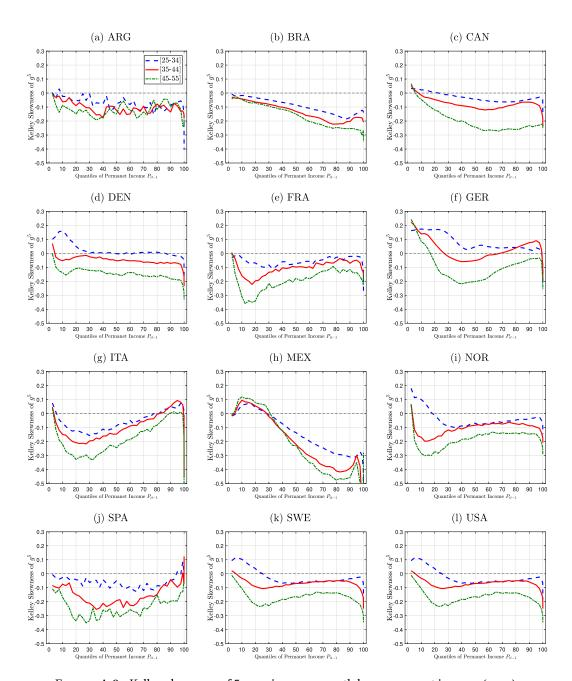


FIGURE A.2. Kelley skewness of 5-year income growth by permanent income (men).

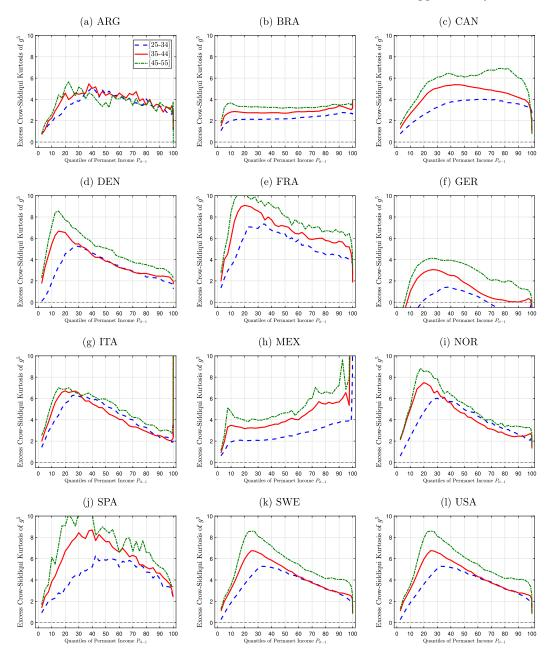


FIGURE A.3. Excess Crow kurtosis of 5-year income growth by permanent income (men).

Co-editor Stéphane Bonhomme handled this manuscript.

Manuscript received 28 September, 2022; final version accepted 6 October, 2022; available online 6 October, 2022.